BIGITAL SERVICES INSTRUCTIONS FOR ADMIN USERS*



JW Marriott, Cannes, France

18 → 20 OCT. 2024

*ADMIN DEFINITION:

Administrator of your MIPJUNIOR online account is the first registered person of your company.

They have all entitlements to purchase services in the ESHOP (content credits), they can upload content in the screening library and set up your company page.

They can also add secondary ADMINS (unlimited) in your company hub page online to share their rights with other colleagues for account set up.


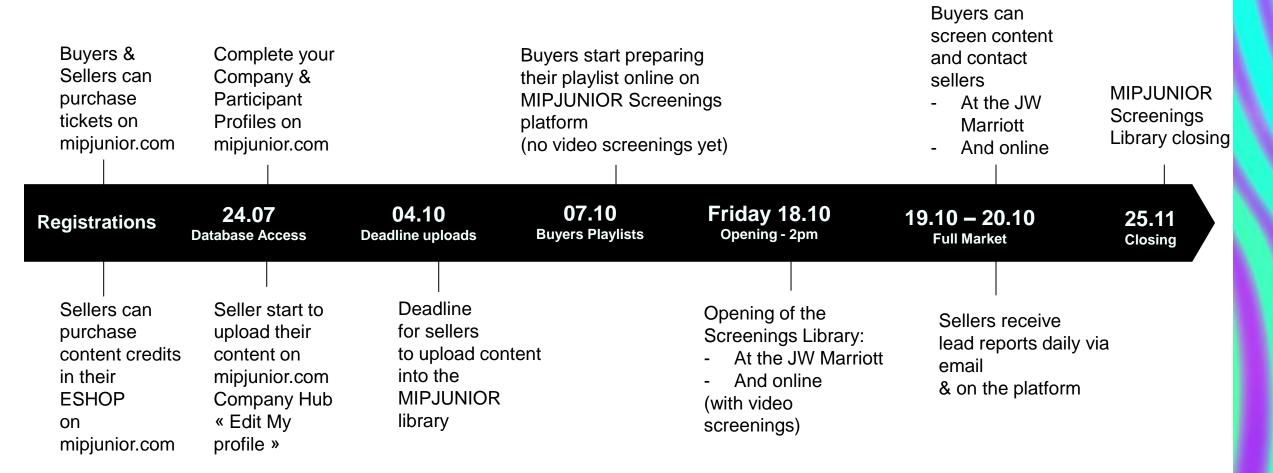


TABLE OF CONTENT

- 1. Timeline until MIPJUNIOR
- 2. Update your company profile
- And find companies attending MIPJUNIOR
- Update your participant profile
 And find participants attending
- MIPJUNIOR

- 4. RX Lead Manager mobile App
- **5.** MIPJUNIOR Screenings Library for buyers & sellers
- 6. MIPJUNIOR Screenings Library content credits prices & purchases
- 7. MIPJUNIOR Screenings Library content uploads guide

TABLE OF CONTENT



Get 20% DISCOUNT on programmes

mipjunior

by purchasing 3 programmes or more in the ESHOP on mipjunior.com

		_		_			
YOUR PROFILE							
Exhibition - Event edition	Profile completeness		Translations				
OneMip - April 2022 💙	53%		Default Language (English)	~			
Profile Company Administrators							
When you upload your content on to this website you in all images within that content or you have obtained content on this website. In addition, personally identi	the rights owner's formal consent to upload	d that content, inclu	uding all images within that content and pl				
					[1	VK Odnoklassniki
	AS MELEN		epresent I the brands that your company will represent s, Silent Films, Islanddisco Favorites	t at the show			
		uses means: hat best represent your company to help voit ht be available in Matchmaking (the section b		L	1	COMPANY WEBSITE COMPANY EMAIL COMPANY PHONE	
Qual	ity Inc		ıy activities IP - Merchandising ıy country / region				ADDRESS 27 Quai Alphonse Le Gallo CS 10026 BOULOGINE-BILLANCOURT CEDEX
CHEMER - APRIL 2022 SPECIFIC		France					92513 France
Why visit our stand Tell visitors why they should visit your stand. Maximum 20	00 characters	Your compar Docs - Fact					
		· · ·	of products and services to your Profile to show what you have to offe	er. Upload an image and f product	ull details for each product.		

mipjunior

COMPANY PROFILE

Click on "Edit my profile" in your "Company Hub" or in the top right menu "My Company". Then update your company profile by clicking on the pen icon button on each section

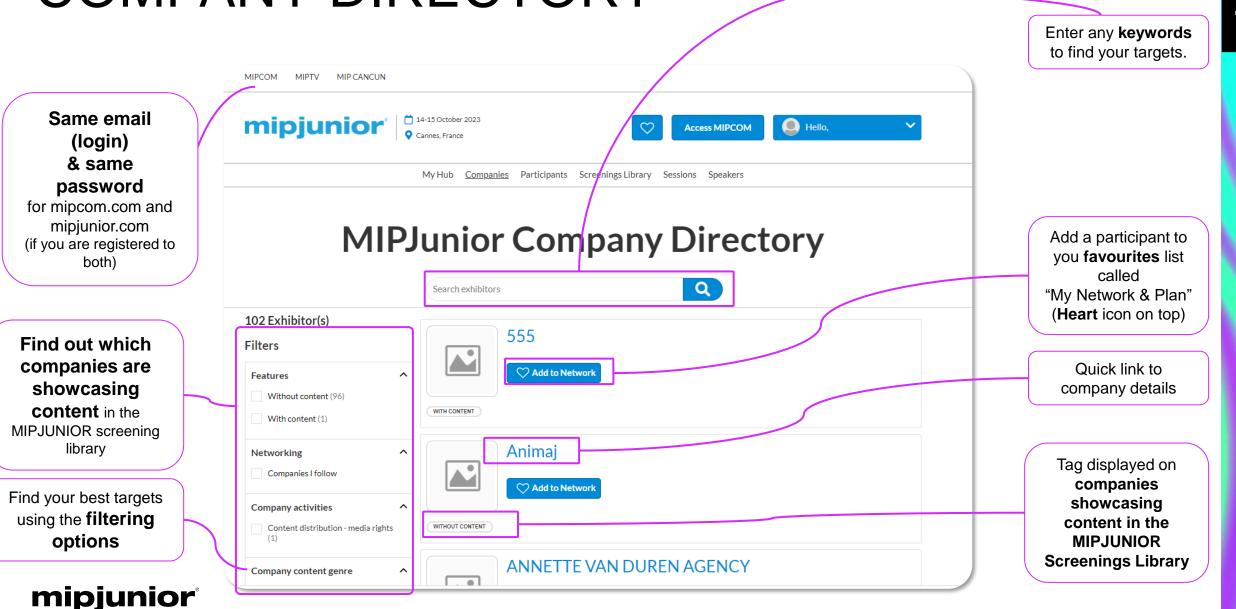
You can add:

- >>> Your logo (recommended size 180x180px , max. 1MB)
- >>> Your banner (recommended size 600x150px, max 1MB)
- >>> Your company description and contact info
- >>> Your company content genre
- >>>> Projects & programmes (see next page)
- >>> Documents (PDF format, max size 5 MB per file)
- >>> Your sponsored category if you have a GOLD package (Limited upgrades available)
- >>> Other ADMINS : add your colleagues as admins as well so they can also upload content in the library

IMPORTANT:

Please be as comprehensive and accurate as possible when setting up your company details so participants can easily find you in our listings.

COMPANY DIRECTORY



PARTICIPANT PROFILE

Constant (1997) Deformatic (1998, prog. gift Materitie state: 1MB Notifie state: 1MB Notifies (1990) Notifies (1990) No	Peter EVANS Marketing director QUALITY SARL		
About Peter Marketing director at Quality	3 Sarl for 4 years, living in France	sre.edehx@gmail.com 683850823	
		y Twitter in	
Select items that best represe directory.	ent your company to help visitors to find you through searching the participant		
Your main activity			
the selected item will be u	sed in filter		
Producer			
Participant activities?			
Your country / region			

Click in top right menu under your name on "**My Profile**".

Then update your personal profile by clicking on the pen icon button on each section

You should add:

>>> MANDATORY FOR BADGE : YOUR PHOTO

- >>>> (recommended size 180*180px, max 1MB)
- >>> Your job function and more details about your activity
- >>>> Links to your social media profiles (Twitter & LinkedIn)
- >>> Your contact details are displayed by default. Click on the pen picture, then "Change" to hide your email & phone.

IMPORTANT:

Please be as comprehensive and accurate as possible when setting up your personal page so other participants can easily find you in our listings

PARTICIPANTS DIRECTORY

	MIPCOM MIPTV MIPCANCUN	
	mipjunior' 14-15 October 2023 Cannes, France Access MIPCOM Hello, Aurélien	
Filters Filter participants by - buyers/visitors status, - job function,	My Hub Companies Participants Screenings Library Sessions Speakers MIPJunior Participants Directory Search participants Last name (A-Z)	Search by job title, first and last names and company name
 content genre of expertise, countries, etc 	108 Participant(s) Filters Features ^ Buyers (35) Visitors (49) Participant job function Created 11th Jul Created 11th Jul	Sort by: • A-Z • Z-A • Newest • Recently updated!!
	Content creation - right holders Content distribution-media rights Content sourcing-commissioning Content sourcing-commissioning Financing & investors (1) Others (2) Countries covered Countries covered Countries covered	Option to add a participant to "My Network & Plan" (favourites)
mipjunior	All countries (28) Asia (2) Allocate 11 CAdd to My Network	

PARTICIPANT PROFILE

Peter EVANS Points igs pag aff Marketing director QUALITY SARL	
About Peter Marketing director at Quality 3 Sarl for 4 years, living in France	e.edehx@gmail.com 83850823
	y Twitter in Linkedin
Select items that best represent your company to help visitors to find you through searching the participant directory.	
Your main activity	
the selected item will be used in filter	
Producer	
Participant activities?	
Your country / region	

Click in top right menu under your name on "My Profile".

Then update your personal profile **by clicking on the pen** icon button on each section

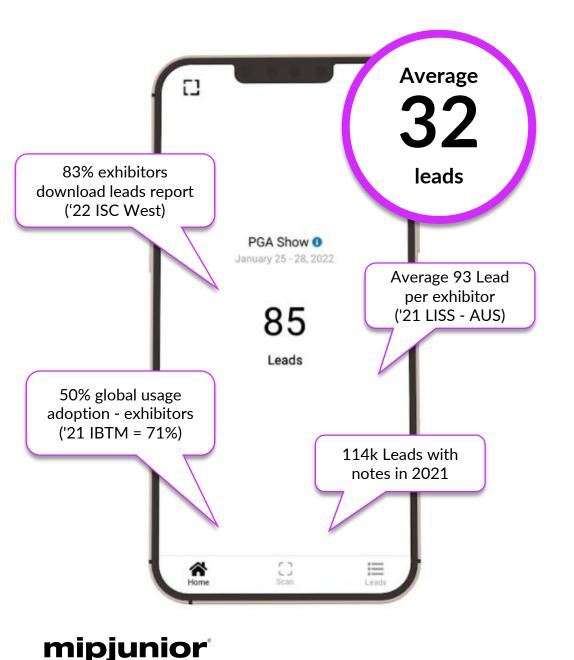
You should add:

>>> MANDATORY FOR BADGE : YOUR PHOTO

- >>>> (recommended size 180*180px, max 1MB)
- >>> Your job function and more details about your activity
- >>>> Links to your social media profiles (Twitter & LinkedIn)
- >>> Your contact details are displayed by default. Click on the pen picture, then "Change" to hide your email & phone.

IMPORTANT:

Please be as comprehensive and accurate as possible when setting up your personal page so other participants can easily find you in our listings



RX LEAD MANAGER CAPTURE

Your mobile app to scan badges at MIPJUNIOR

Capture, qualify, deliver high quality leads

- >>> Unlimited user access for your company
- >>> Enriched data base with all visitor profile information
- >>> Database available anytime during/after the show
- >>> Customizable questions for your leads
- >>> Online lead capture on mipjunior.com

RX LEAD MANAGER

Before the market

1. Download the RX Lead Manager App

2. Use your company access code

Sent by email to your company 2 weeks before the show and also available on your company hub

3. Log in to RX Lead Manager

mipjunior

Using your full name and the company access code. Share your code with your sales team so they can use their own device to capture the contact information

During the market

- **1. Scan badges by clicking on the icon** *Hover your device camera over the visitor badge QR code*
- **2. Rate your leads and add comments** *You can edit, add further notes and adjust your lead scoring*

3. Follow your lead on each device

The company admin can download the global leads report at anytime

After the market

1. Open the end of show email

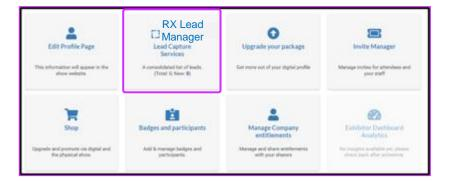
Access your lead report via a direct link, you can download an excel file with all the details. The link is also available in the Emperia welcome email and the exhibitor hub

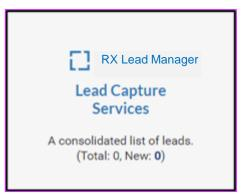
2. Use the collected information

Keep in touch to follow up, send quote, or any information and increase your ROI

RX LEAD MANAGER

Download your leads report





DOWNLOAD LEAD REPORT Download your consolidated leads in the format of your choice 🛓 XLSX 📥 .csv Total Leads 0 New Leads 0 GETTING STARTED LOGIN DETAILS MIPCOM is fast approaching. We want to make sure you're prepared for an important part of your experience-Use these credentials to login to the collecting leads with the Emperia Lead Retrieval Application. Using the app at the event is easy - simply scan the Download the mobile app. Share this access code with your code on the visitor badge to capture your connection and record their contact details. Here's a simple "Exhibitor's colleagues from your company so they can app to scan visitors Guide to Emperia' to get you started and answer some commonly asked questions about the Emperia lead capture leads on their own devices scanning tool. badges on site ompany access code Available on app store and play store ROVR6NA2 App Store Coogle Play Select documents you DOCUMENT(S) YOU WANT TO SHARE WITH YOUR LEADS Select up to 3 documents that you want to highlight and share with your leads as part of the end-of-show summary want to share with your email that the visitors will receive leads with the end-ofshow summary email that visitors will receive ø CUSTOM QUESTION(S) Add custom gualifying guestions that you would like to ask your leads during lead capture using the Emperia app at the show. Add multi-choice options for each question. Receive these questions and the captured responses as part of your leads report post show

MIPJUNIOR SCREENINGS LIBRARY For Buyers

- >>> Once registered to MIPJUNIOR (ticket purchased), Buyers will get an invitation via email to access MIPJUNIOR Screenings Library in early October so they can start preparing their playlist.
- >>> They will also receive instructions on how to use the dedicated MIPJUNIOR Screenings Library & how to use mipjunior.com platform prior to the event.

Please note that the login and password to access the Screenings Library are the same as for MIPCOM & MIPJUNIOR account.

>>> While preparing their playlist, buyers will not be allowed to screen any videos yet, but only check-out and preselect contents within the full catalogue.

MIPJUNIOR SCREENINGS LIBRARY For Buyers

- >>> On FRIDAY 18 October at 2p.m., the MIPJUNIOR Screenings Library will open on-site at the JW Marriott in Cannes as well as online. Buyers will be able to screen MIPJUNIOR catalogue of projects & programmes:
- >>> on-site in a dedicated screening room with 150 screening booths
- >>> online via the dedicated http://www.screening.mipjunior.com platform .
- >>> Buyers will also be able to continue screening online after MIPJUNIOR until 25 November.
- >>> Buyers' viewing reports will be sent daily via email and can also be downloaded at any time from the MIPJUNIOR Screenings Library.
- >>> Buyers can contact sellers via the MIPJUNIOR Screenings Library (contact button) and will automatically send them leads when screening their contents.
- >>> Buyers can take notes and save them when screening a content within the platform

MIPJUNIOR SCREENINGS LIBRARY For Sellers (ADMIN)

- >>> Once registered (ticket purchased), Sellers will receive instructions on how to use mipjunior.com platform to purchased content credits and how to use the dedicated MIPJUNIOR Screenings Library to upload their content prior the event.
- >>> From 24 July ADMINS sellers can buy content credits for MIPJUNIOR content upload via the E-SHOP on mipjunior.com "company hub"
- >>> Then ADMIN sellers can upload MIPJUNIOR content directly on the MIPJUNIOR Screenings Library using their credits
- >>> 4 October: Deadline for sellers to upload and update their projects and programmes via mipjunior.com platform for MIPJUNIOR Screenings Library
- >>> IMPORTANT : Add as many other admins as you like in your company page among your registered colleagues so they can help purchasing credits & uploading content into the library

MIPJUNIOR SCREENINGS LIBRARY For Sellers (ADMIN)

- >>> Sellers will have access to buyers' information if buyers contact them or screen their content. All participant & company details are on mipjunior.com platform.
- >>> Sellers can download their lead report at any time from their account on the Screenings Library until 25 November
- >>> The lead report will also be sent via email automatically every day to the sellers' contact list.

Please note that the login and password for this dedicated Screenings Library are the same as for MIPJUNIOR and MIPCOM account.

- >>> Lead data includes screening date, duration, if content was in playlist/favorites, buyers' profile, and more.
- >>> The lead reports will allow sellers and buyers to arrange meetings during MIPJUNIOR, MIPCOM and after the events

MIPJUNIOR SCREENINGS LIBRARY PRICES

ADMIN Sellers can buy content packages for MIPJUNIOR Screenings Library directly via the E-Shop on the company hub on mipjunior.com platform

	1	2	3
PROJECT	70€	70€	70€
PROGRAMME	255€	255€	DISCOUNT!

Get 20% OFF on 3 programmes or more in the ESHOP on mipjunior.com 3 programmes = 765€ = 612 euros!!

MIPJUNIOR SCREENINGS LIBRARY Buy Content Credits (Sellers)

Edit Profile Page	CJ RX Lead Manager Lead Capture Services	Upgrade your package	Invite Manager
This information will appear in the show website.	A consolidated list of leads. (Total: 0, New: 0)	Get more out of your digital profile	Manage invites for attendees and your staff
1		±	2
Shop	Badges and participants	Manage Company entitlements	Exhibitor Dashboard Analytics
Upgrade and promote via digital and the physical show.	Add & manage badges and participants.	Manage and share entitlements with your sharers	No insights available yet, please check back after sometime.

ONLY ADMINS can buy credits and upload content !! Add as many account administrators registered colleagues as you want in your company hub

You need to buy content credits in order to upload programmes and projects in MIPJUNIOR Screenings Library:

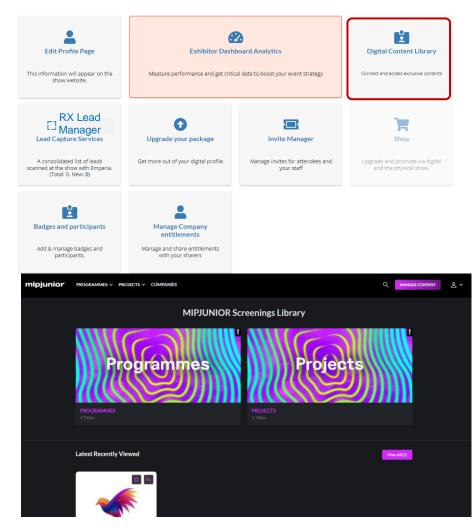
>>> Go to your company hub and click on the e-shop section

>>> Once you arrive on the e-shop, select the content you want to buy

>>> Project: €70

>>> Programme: €255

Get 20% OFF on 3 programmes or more 3 programmes = 765€ = 612 euros!!



- So to your MIPJUNIOR.com account (activation email sent after your registration)
- >>> Select "Company hub" in the top menu
- Solution "Digital Content Library" square and you will be redirected on the MIPJUNIOR Screenings Library Homepage

Q MANAGE CONTENT

mipjunior	PROGRAMMES V PROJECTS V COMPANIES	Q MANAGE CONTENT	Do <
	Content Management		
	You have 2 credits left	Submit content	
	EDIT Test long Title w/ sp • test creation • 2023 PGS ENTERTAINMENT • 2024 PGS ENTERTAINMENT •		
	mipjunior		

Solution Solution Solution Content Management" page, you will be able to see how many credit you have left (1), the content you already uploaded (2), and upload new content (3)

>>>> Click on "manage content" on the top right menu of the home page

mipjunior

PROJECTS V COMPANIE

1 Product metadata	2 Assets upload
Tide"	
Description	
Programme or Project	
Production status"	
Genres*	
Year of production '	
Year of release "	
Length*	
Length in minutes "	
Number of episodes "	
Number of seasons	

- >>> Once you click on 'Submit content' please fill out the "product metadata" form.
- >>> Guidelines for the image is high-quality image in landscape orientation and approx. 16:9 ratio
- Suidelines for the video is .mpg .mpeg .m4v .mp4 .mov .webm .mkv format, max. 8GB. (see more details on how to upload a video on the next slide
- >>> Fields with a star (*) are mandatory.

IMPORTANT:

Try to be as accurate as possible when filling in the synopsis in your descriptions, and all attached data. We have enhanced filter and searching capabilities that will be used by buyers to find content based on their acquisition strategy.

Once you have finished to complete the "product metadata" form, click on the "submit content" button at the buttom right to go the next step : "Assets Upload"

Upload any Product metadata 2 Assets upload complimentary Preview Image 1 Upload image document to your video (optional) Document(s) 1 Upload document(s) You can choose a file from your computer by clicking on Video 1. Upload video "Upload video file" As of today, following formats are supported: .mpg .mpeg .m4v .mp4 .mov .webm .mkv format, max. 8GB Wait until video loading bar is full to click 'done' Click here to come back on the previous page and edit the "product metadata" form mipjunior

high-quality image in landscape orientation and

approx. 16:9 ratio

You can come back at anytime on the Content Management page to edit your contents that are already uploaded by using the pen icon or delete them with the bin icon.

nipjunior Programmes - Projects - Companies				Q MANAGE CONTENT	Do <
Content Management					
You have 1 credits left				Submit content	
EDIT Test long Title w/ special characters & 2023 PGS ENTERTAINMENT	est 2023 PGS ENTERTAINMENT	test creation 2024 PGS ENTERTAINMENT	•		
	« « <mark>1</mark>				

Contact our Customer Helpdesk :

Need any Assitance

- **By phone :** (+33) 1 47 56 51 00 Our telephone service is open from Monday to Friday, 9am to 6pm CET.
- By form
- Read the FAQ
- **T.** +33 (0)6 00 00 00 00

mipjunior

JW Marriott: Cannes, France

18 → 20 OCT. 2024



Thank you